

2024 ONLINE AGM GUIDE

2024 ANNUAL GENERAL MEETING

WESTPAC BANKING CORPORATION

GUIDE TO ACCESSING WESTPAC'S ANNUAL GENERAL MEETING ONLINE



Westpac shareholders (and their corporate representatives and attorneys) (Shareholders), Proxies and visitors can participate in the Annual General Meeting of Westpac Banking Corporation (ABN 33 007 457 141) (Westpac) (AGM or meeting) online using a device with internet access.

- Shareholders and Proxies can watch and listen to the AGM live, vote and ask questions via the AGM Online Platform.
- Visitors may watch and listen to the AGM live via the AGM Online Platform.

The AGM commences at 10:00am (Sydney time) on Friday, 13 December 2024.

Registration for the AGM Online Platform opens at 9:00am (Sydney time) on the day of the AGM. We recommend logging in before the AGM start time to test your web browser and avoid potential delays.

A meeting transcript and replay of the webcast will also be available on our website soon after the meeting at westpac.com.au/AGM.

This Online AGM Guide sets out information to assist Shareholders, Proxies and visitors participating in the AGM. Please read it alongside the 2024 Notice of Meeting, which contains information on how the meeting will be conducted, the items of business and important voting information.

The Westpac 2024 Notice of Meeting is available at westpac.com.au/AGM.

Need help?

If you require assistance using the AGM Online Platform prior to or during the AGM, please call Link Market Services (Link) on **+61 1800 990 363.**

GETTING STARTED

- Ensure your web browser is compatible. Check your current browser by using the website whatismybrowser.com.
- Supported browsers are:
 - Chrome Version 44 & 45 and after
 - Firefox 40.0.2 and after
 - Safari OS X v10.9 & OS X v10.10 and after
 - Microsoft Edge 92.0 and after
- If you are participating in the meeting via telephone, please see page 9 for instructions.

To ask a question or vote, you must have the following information:

— For Shareholders:

- your Shareholder Reference Number (SRN)/Holder Identification Number (HIN) for Australian Shareholders, or Common Shareholder Number (CSN)/Holder Reference Number (HRN) for New Zealand Shareholders. This is located on your most recent dividend or holding statement or by accessing your shareholder details via the Link website. If you cannot locate your SRN/HIN, contact Link on +61 1800 804 255 well in advance of the meeting so it can be mailed to you. For security reasons, your SRN/HIN can only be mailed to your registered address – it cannot be provided by email or phone.
- your postcode (if you are within Australia), or select your country from the drop-down menu (if you are outside Australia).

— For an Appointed Proxy:

• your proxy code, which Link will provide by email no later than 24 hours prior to the AGM. You will need to have been appointed as a proxy by 10:00am (Sydney time) on Wednesday, 11 December 2024.

If you have appointed a proxy for the AGM, please note that logging in as a Shareholder to vote or ask a question will automatically revoke your proxy (as required by law) and you will need to lodge your vote online during the meeting. If you want your appointed proxy to stand, you are still able to watch the AGM live via the webcast.

STEP 1

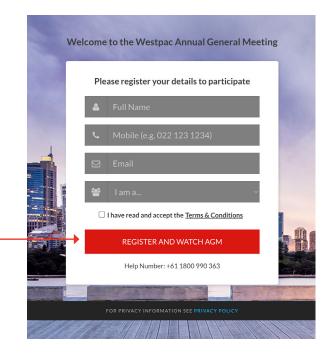
Open your web browser and go to westpac.com.au/AGM. Click on the 'Join the 2024 AGM' button. This will take you to the registration page.



STEP 2

Register using your full name, mobile number, email address and participant type. To proceed, you will need to read and accept the Terms and Conditions by ticking the box.

Click on the 'Register and Watch AGM' button.

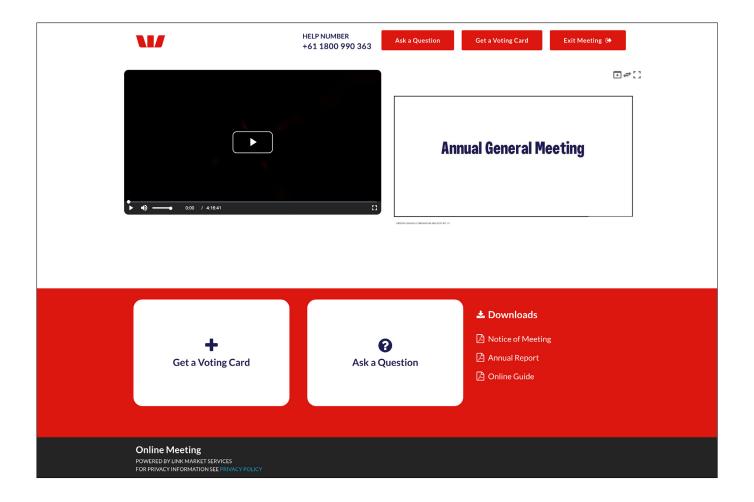


STEP 3

Once logged in you will see two screens.

Before the AGM starts, you can test your browser to ensure you can see and hear the meeting.

We recommend keeping your browser open for the entire AGM. If you close your browser, you will need to re-join the AGM. If you use the same email address you will be sent a link via email and will need to click the link to re-join the AGM. This process is in place for security reasons.




On this page:

- Left screen: live webcast of the AGM. If the webcast does not start automatically, please
 press the play button and ensure the audio on your computer or device is turned on.
 Click on the icon in the bottom-right corner to make the webcast full screen.
- Right screen: presentation shown during the AGM. Click on the icons in the top-right corner
 to open the presentation in a new window, switch the video and slide positions, or make the
 presentation full screen.
- Bottom banner: buttons for 'Get a Voting Card', 'Ask a Question' and a list of relevant documents available for download, including the 2024 Notice of Meeting, Annual Report and Online AGM Guide.

HOW TO VOTE

Only Shareholders and Proxies are eligible to vote. To vote on the resolutions, access your voting card by clicking on the '**Get a Voting Card**' button at the bottom left or top right of your screen.



Shareholders

If you are a Shareholder, enter your SRN/HIN (Australian Shareholders) or CSN/HRN (New Zealand Shareholders) in the Shareholder Number box and your postcode (if you are within Australia) or select your country from the drop-down menu (if you are outside Australia). Click 'Submit Details and Vote'.

Appointed Proxy

If you are an appointed Proxy, enter your proxy code. Click 'Submit Details and Vote'.

Your voting card will appear with the resolutions to be voted on at the AGM (as set out in the 2024 Notice of Meeting). If necessary, use the scroll bar on the right to view all the resolutions.

Shareholders and Proxies can submit a Full or a Partial Vote. Move between the two tabs by clicking 'Full Vote' or 'Partial Vote' at the top of the voting card.

Full Votes —

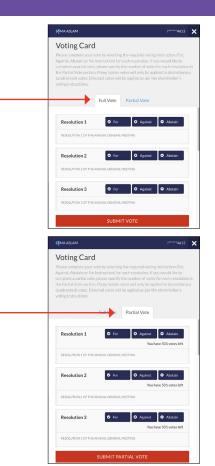
To submit all your votes on a resolution ensure you are in the 'Full Vote' tab. Place your vote by clicking 'For', 'Against', or 'Abstain'.

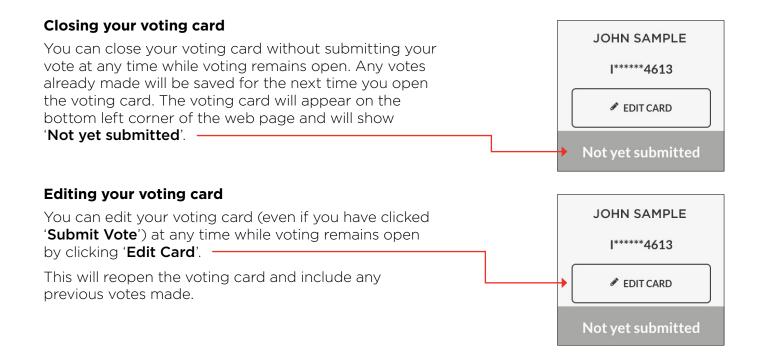
Partial Votes -

To submit a portion of your votes on a resolution ensure you are in the 'Partial Vote' tab. You can enter the number of votes (for any or all) resolutions. The total number of votes that you are entitled to vote will be listed under each resolution. When you enter the number of votes, the system will tally how many votes you have left.

If you are submitting a Partial Vote, and do not use all your entitled votes, the un-voted portion will be submitted as '**No Instruction**' and will not be counted.

Once you have finished voting, click 'Submit Vote' or 'Submit Partial Vote'.





Please note: Once voting has closed 15 minutes after the conclusion of the meeting, all voting cards will automatically be submitted and cannot be changed.

VOTING ON ADDITIONAL HOLDINGS

If you have more than one holding to vote on, click '**Get a Voting Card**' either at the top right or bottom left of the web page to open an additional voting card. Follow the process outlined on page 6.

VOTING CLOSE

Voting closes 15 minutes after the conclusion of the AGM.

A red bar with a countdown timer will appear at the top of your screen advising of the remaining voting time.

HOW TO ASK A QUESTION

Only Shareholders and Proxies are eligible to ask questions or make a comment.

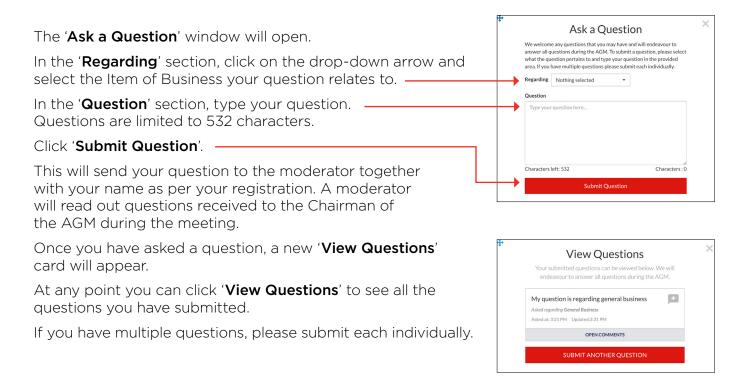
To ask a question during the AGM, click the 'Ask a Question' box either at the top or bottom of the webpage.

Shareholders

If you are a Shareholder, enter your SRN/HIN (Australian Shareholders) or CSN/HRN (New Zealand Shareholders) and postcode (if you are within Australia), or select your country from the drop-down menu (if you are outside Australia). Click **'Submit Details and Ask a Question**'. If you have already entered these details to vote, you will not be asked to re-enter your details.

Appointed Proxy

If you are an appointed Proxy, enter your proxy code. Click 'Submit Details and Ask a Question'.



The Chairman of the AGM will give Shareholders and Proxies as a whole, a reasonable opportunity to ask questions about, or make comments on, the business of the AGM. You can submit a question from 9:00am (Sydney time) on Friday, 13 December 2024.

TELEPHONE PARTICIPATION

What you will need:

- Phone
- The name of your holding/s
- Your unique shareholder PIN.

To request your unique shareholder PIN, contact Link on +61 1800 804 255 and quote your SRN/HIN before 5:00pm (Sydney time) on Wednesday, 11 December 2024.

Please note: You cannot vote over the phone, however you are able to listen to the AGM live, make comments and ask questions. If you would like to vote, please log in to the AGM Online Platform.

Note that if you appoint a Proxy for the AGM but then dial into the teleconference, you still need to lodge your vote on the AGM Online Platform because dialling in to the teleconference revokes your proxy (as required by law).

Join the AGM by phone

Step 1

The teleconference line opens at 9:00am (Sydney time) on the day of the AGM.

From your phone, call:

- 1800 798 067 (Australia Toll Free) or
- +61 1800 798 067 or +61 2 9189 5793 (International Toll Free)

Step 2

You will be greeted with a welcome message and provided with instructions on how to participate in the AGM. Please listen carefully.

You will need to enter your **PIN**, which verifies you as a Shareholder or appointed Proxy and allows you to ask a question.

Step 3

Once verified, you will be placed in a waiting room and will hear music playing.

If your holding cannot be verified, you will join the AGM as a visitor, allowing you to listen but not make comments or ask questions.

Step 4

When the AGM commences, you will be admitted to the AGM and can listen to the proceedings.

Ask a Question

Step 1

When the Chairman of the AGM calls for questions on each resolution, **press *1** on your keypad if you would like to ask a question.

Step 2

Please advise the moderator which Item of Business your question relates to and if you have additional questions.

Step 3

When it is time to ask your question, the moderator will introduce you, unmute your line and you can speak.

Note: If at any time you no longer wish to ask your question, **press *2** on your keypad.

If you have also joined the meeting online, you must mute your laptop, desktop, tablet, or mobile device while you ask your question. This will avoid electronic feedback.

Step 4

Your line will be muted once your question has been answered.

Need help?

If you require assistance with accessing the teleconference, please call Link on +61 1800 990 363.

WESTPAC.COM.AU

